VENUS METALS



"Venus Metals Corporation holds a significant and wide-ranging portfolio of Australian gold, copper, base metals, lithium, titanium, vanadium exploration projects in Western Australia, in addition to owning a 1% Royalty over the Youanmi Gold Mine and being a substantial shareholder of Rox Resources Limited."

VENUS METALS CORPORATION LIMITED

Unit 2/8 Alvan St Subiaco, WA 6008 +61 8 9321 7541 info@venusmetals.com.au

www.venusmetals.com.au

DIRECTORS

Peter Charles Hawkins
Non-Executive Chairman

Matthew Vernon Hogan Managing Director

Kumar Arunachalam Executive Director

Simon Coxhell Non-Executive Director

COMPANY SECRETARY
Patrick Tan

Ordinary shares on Issue 196m Share Price \$0.11 Market Cap. \$21.5m Cash & Liquid Investments \$19.6m

ASX ANNOUNCEMENT



ASX CODE: VMC

24 March 2025

SANDSTONE GOLD PROJECT BELLCHAMBERS EXPLORATION UPDATE

Venus Metals Corporation Limited ("Venus" or the "Company") is pleased to advise that the Company has completed field work involving mapping, rock chip sampling and preparation for an upcoming reverse circulation (RC) drilling programme and bottle-roll analysis.

The Bellchambers gold deposit, owned 90% by Venus comprises a gold deposit totalling 722,000 t @ 1.31 g/t Au (30,500 ounces) (refer ASX release 4 April 2023), located within E57/984, approximately 70 kilometres northeast of the Youanmi Gold Project, being progressed by Rox Resources.

Highlights:

- Encouraging initial results from bottle-roll analysis of composite samples from previous VMC drilling. Results ranged from 86.3 to 92.0% recovery for the oxide samples, 81.9 to 95.6% for the transition and 75 to 90.1% for the fresh samples, See Table 2.
- Collection of 51 rock chip samples, mapping of the potential strike extensions of Bellchambers. The rock chip sampling returned 5 samples above 0.5 g/t Au with a maximum value of 2.19 g/t Au and highlighted several areas considered prospective for the identification of additional gold mineralisation.
- Anomalous gold mineralisation identified 1.5 kilometres northeast of the Bellchambers deposit and south – south east of Bellchambers previously described as Georgina-Rainbow trend highlighting the additional potential in this area. Additional work will be focused on understanding the controls on the gold mineralisation and further mapping to identify new target areas.
- A total of 14-16 reverse circulation holes in and around the Bellchambers
 deposit is planned to convert inferred and indicated mineralisation to a
 higher category an additional 26 exploration holes within the tenement
 area are planned to test for additional gold mineralisation outside of the
 existing gold resource. The RC drill program of approximately 2000
 metres planned for late April is expected to take 2 weeks to complete with
 assays results due in the following month.



Project Background

The Sandstone Gold Project lies within tenement E57/984 (125 km2; 90% VMC). The Bellchambers mining area, , is located about 23 km southwest of the town of Sandstone (Figure 1) and is 70km by road northeast from the Youanmi Gold Project being developed by Rox Resources Ltd. Historical reported gold production from Bellchambers is 3,688 ounces of gold from 5,620 tonnes of ore at an average grade of 21 g/t gold.

Gold mineralisation at Bellchambers deposit and the adjacent Range View prospect (Refer ASX release 26 March 2021), is hosted within a northeasterly trending and steeply dipping sequence of sheared sulphide-rich sediments and mafic rocks, interlayered with thin chert and Banded Iron Formation (BIF).

The total Indicated and Inferred Resource for Bellchambers is reported at 0.5 gm/t Au and 1.0 gm/t Au cutoffs and is summarised below. (refer ASX:VMC announcement dated 4th April 2023)

Table 1-1 Bellchambers Project Resource Summary 0.5 gm/t Au Cutoff

Bellchambers Resource Estimate March 2023						
Class	Cutoff	Volume	Tonnes	Density	Au	Ounces
Indicated	0.5	192,000	526,000	2.73	1.31	22,100
Inferred	0.5	69,000	197,000	2.83	1.33	8,400
Total	0.5	262,000	722,000	2.76	1.31	30,500

Table 1-2 Bellchambers Project Resource Summary 1.0 gm/t Au Cutoff

Bellchambers Resource Estimate March 2023						
Class	Cutoff	Volume	Tonnes	Density	Au	Ounces
Indicated	1.0	112,000	307,000	2.73	1.71	16,900
Inferred	1.0	30,000	86,000	2.86	2.08	5,800
Total	1.0	142,000	393,000	2.76	1.79	22,600

An advanced gold prospect named Range View is located approximately 1.1 kilometres northeast and along strike of Bellchambers within a new mining lease application (refer ASX announcement 16 December 2024) with previous VMC drill results including:

- BCRC120 11m @ 4.69 g/t Au from 12m Including 1m @ 38.92 g/t Au from 20m
- BCRC122 8m @ 1.22 g/t Au from 30m Including 1m @ 4.48 g/t Au from 30m
 (refer ASX release 19 June 2019)

This is an obvious exploration area along strike from Bellchambers, with clear potential to outline additional gold mineralisation within the mining lease application. A mine gate sale agreement between Venus and Rox Resources Ltd provides a potential treatment option for the Bellchambers deposit.



The samples from BCRC 106 and BCRC107 were compiled into 3 mineralised zones categorised as Oxide, Transition and Fresh and were submitted. Results ranged from 86.to 92.0% recovery for the oxide samples, 81.9 to 95.6% for the transition and 75 to 90.1% for the fresh samples (Table 2).

Table 2: Bottle Roll Results

Bellchambers Bottle Rolls		Mean Grade	Cyanide Soluble Au	Suggested Recovery
		(ppm) g/t Au)	(ppm) g/t Au)	
Sample	Material Type			
106A	OXIDE	3.22	2.78	86.30%
106B	TRANSITION	1.8	1.48	81.90%
106C	FRESH	1.54	1.15	75.00%
107A	OXIDE	1.58	1.45	92.00%
107B	TRANSITION	0.9	0.86	95.60%
107C	FRESH	2.9	2.61	90.10%

A large sample from the upcoming drill program will be collected and compiled for a comprehensive metallurgical test program to accurately understand likely recoveries of Bellchambers.



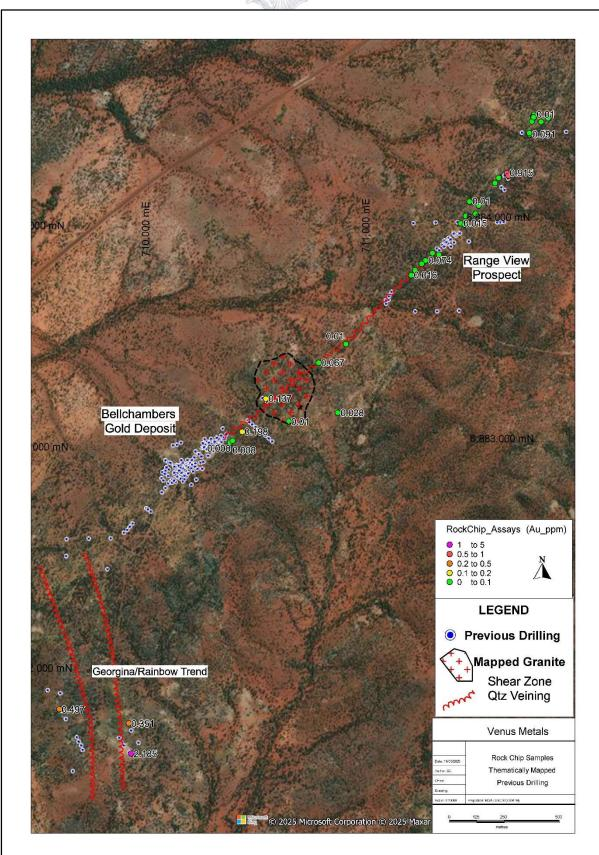


Figure 1: Rockchip Gold Results on Aerial Imagery



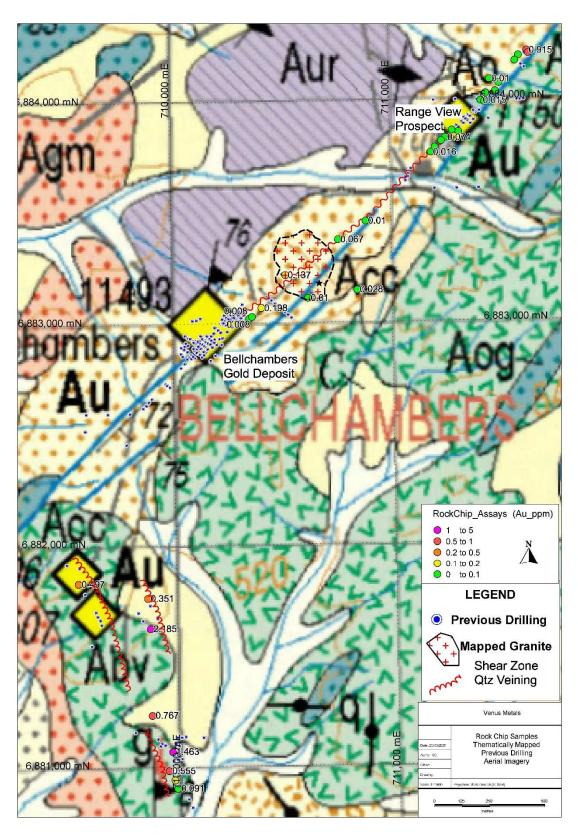


Figure 2: Rockchip Gold Results on GSWA 100K Geology



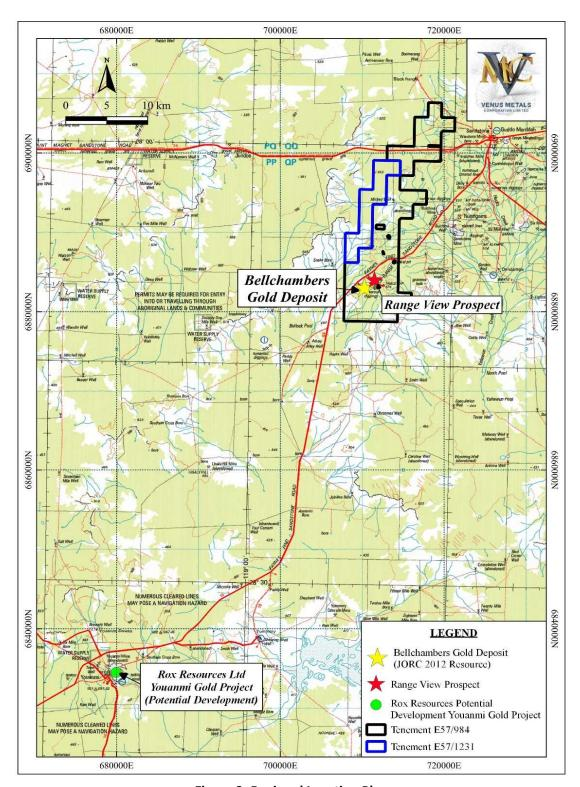


Figure 3. Regional Location Plan



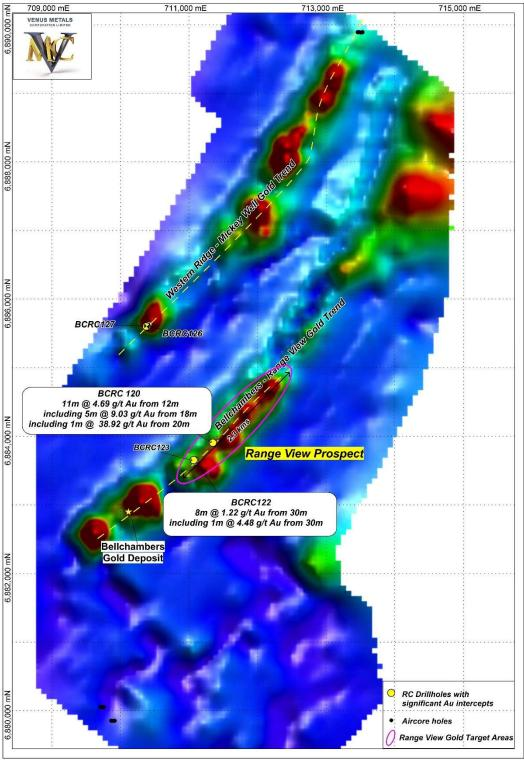


Figure 4. Drillholes with significant Au intercepts shown on VTEM Anomaly Map.



APPENDIX ONE: Rockchip Sampling Results

Sample	East	North	Description	Au(ppm)
VM01	711415	6883995	Brecc Qtz/Fe (2-3m) 030/80E	0.02
VM02	711415	6883995	Brecc Qtz/Fe (2-3m) 030/80E	0.01
VM03	711438	6884027	Brecc Qtz/Fe (1-2m) 030/80E	0.04
VM04	711438	6884027	Brecc Qtz/Fe (1-3m) 030/80E	0.05
VM05	711456	6884092	Crenulated Shear 60Qtz/40Fe	0.01
VM06	711456	6884092	Crenulated Shear 60Qtz/40Fe	0.01
VM07	711498	6884073	Crenulated Shear Qtz/Fe/BxWk Texture	0.04
VM08	711498	6884073	Crenulated Shear Qtz/Fe/BxWk Texture	0.02
VM09	711482	6884036	Hungry Qtz, Minor Fe, Strong 030 Fabric	0.01
VM10	711482	6884036	Hungry Qtz, Minor Fe, Strong 030 Fabric	0.02
VM11	711432	6883989	3 m Wide, Qtz/Minor Fe/ SSt/Sh	0.01
VM12	711432	6883989	3 m Wide, Qtz/Minor Fe/ SSt/Sh	0.01
VM13	711628	6884218	Fe Rich Sheared GreyW/Shales	0.92
VM14	711634	6884206	Fe Rich Sheared GreyW/Shales	0.83
VM15	711590	6884197	Brecciated Qtz/Fe Zone 2 m wide	0.07
VM16	711573	6884173	Old Shaft/Qtz float	0.09
VM17	711573	6884173	Old Shaft/Qtz float	0.07
VM18	711185	6883764	Sheared Ferrig Sed, Minor Qtz	0.02
VM19	711204	6883787	Sheared Ferrig Sed, Minor Qtz	0.06
VM20	711252	6883830	Sheared Ferrig Sed, Minor Qtz	0.07
VM21	711234	6883815	Sheared Ferrig Sed, Minor Qtz	0.01
VM22	711313	6883855	Fe Sed, HW to "main" zone	0.06
VM23	711283	6883862	Minor Brecc Qtz vein/Fe staining	0.04
VM24	710757	6883376	Grey Qtz in Greywacke on road	0.07
VM25	710841	6883148	Minor Qtz in mafic rocks	0.03
VM26	710515	6883218	Old Shaft qtz in yellow Ago?	0.14
VM27	710617	6883113	Lat Fe, suspect Granite	0.01
VM28	710405	6883071	Fe Rich 025 strong Foliation, margins	0.20
VM29	710349	6883023	Crenualted BIF/Sed/greywacke	0.01
VM30	710361	6883031	Crenualted BIF/Sed/greywacke	0.01
VM31	709990	6880905	Qtz vein/gran/mafic contact old workings	0.09
VM32	709977	6880943	1.5 m Qtz vein 335/80E, Mafic host	0.15
VM33	709951	6880985	20 m long workings, Qtz 1m, Mafic, 2 old drillholes	0.56
VM34	709969	6881071	Old workings, 1 m qtz vein 010/80E	1.46
VM35	709879	6881236	Old workings, 1 m qtz vein 340/80E	0.77
VM36	709876	6881627	Old workings Qtz veining	2.19
VM37	709867	6881763	Old workings Qtz veining	0.35
VM38	709553	6881832	330/80E,, Qtz vein/ narrow Alt selvedge	0.50
VM39	712422	6885478	Minor Brecc Qtz vein/sheared sed	0.01
VM40	712528	6885468	Milky Qtz/BIF/Cherts 030/80E/Seds	0.01
VM41	712611	6885447	Convoluted BIF +/- Qtz	0.01
VM42	712500	6885522	Irrgular grey/milky Qtz	0.01
VM43	711755	6884479	Fe/Qtz vein in Fe seds	0.01
VM44	711752	6884470	Fe/Qtz vein in Fe seds/More qtz	0.01
VM45	711754	6884468	Fe rich Sheared Sed 040/80E	0.06
VM46	711788	6884446	Grey/White milky qtz	0.01
VM47	711733	6884390	BIF/seds, Qtz, minor Bxwk textures	0.09
VM48	711733	6884397	Irregular Milky Qtz vein	0.02
VM49	711746	6884450	Milky Qtz/Brecc/Fe Seds	0.01
VM50	711820	6884462	Fe/Qtz, minor bxwk	0.01
VM51	710884	6883458	Fe Seds,sheared, 030/80, Mafics to the west	0.01



This announcement is authorised by the Board of Venus Metals Corporation Limited.

For further information please contact:

Venus Metals Corporation Limited

Matthew Hogan
Managing Director
Ph +61 8 9321 7541
info@venusmetals.com.au

Competent Person's Statement

Mineral resources Information on historical exploration results and Mineral Resources for the Bellchambers Gold Project presented in this announcement, together with applicable JORC Tables is contained in ASX announcements released on 4th April 2023 and 15th January 2021.

Information on historical exploration results and Mineral Resources for Bellchambers presented in this announcement is contained in an ASX announcement released on 4th April 2023. The Company confirms that it is not aware of any new information or data that materially affects the information in the relevant market announcements, and that the form and context in which the Competent Persons findings are presented have not been materially modified from the original announcements.

The information in this report that relates to Exploration Results is based on, and fairly represents, information and supporting documentation compiled by Mr. Simon Coxhell, (CoxsRocks Pty Ltd), Non-Executive Director of Venus Metals Corporation Ltd, and a Member of the Australian Institute of Mining and Metallurgy. Mr. Coxhell has sufficient experience that is relevant to the style of mineralisation and type of deposit under consideration and to the activity that he is undertaking to qualify as a Competent Person as defined in the 2012 Edition of the Joint Ore Reserves Committee (JORC) Australasian Code for Reporting of Exploration Results, Mineral Resources and Ore Reserves. Mr Coxhell consents to the inclusion in the report of the matters based on his information in the form and context in which it appears.

Forward-Looking Statements

This document may include forward-looking statements. Forward-looking statements include, but are not limited to, statements concerning Venus Metals Corporation Limited planned exploration program and other statements that are not historical facts. When used in this document, the words such as "could," "plan," "estimate," "expect," "intend," "may", "potential," "should," and similar expressions are forward-looking statements. Although Venus Metals Corporation Ltd believes that its expectations reflected in these forward-looking statements are reasonable, such statements involve risks and uncertainties and no assurance can be given that actual results will be consistent with these forward-looking statements.



Appendix-1

JORC Code, 2012 Edition – Table 1

Sandstone Bellchambers Gold Project

Section 1 Sampling Techniques and Data

Criteria Criteria	Techniques and Data Commentary
Sampling techniques	A total of 51 rock-chip samples were collected on Venus' tenement E 57/984 (Sandstone Gold Project).
Drilling techniques	Not applicable - no drilling reported.
Drill sample recovery	Not applicable - no drilling reported.
Logging	Not applicable - no drilling reported.
Sub-sampling techniques and sample preparation	 Rock Chips: All samples were submitted to Jinning Laboratories (Perth) and were analysed for 62 elements using mixed acid digest with ICPMS- ICPOES finish, and for Au,Pt,Pd using 30gm Fire Assay Digest/ICPOES (FA30I).
	Bottle Rolls: A nominal charge sample of 50g/30g is fired and cupelled as per the classical lead collection fire assay process. The noble metal prill is parted with nitric acid, dissolved in aqua regia and diluted for analysis. Analyses are performed via ICP-OES.
	 LWL500 A 500g charge is leached using LeachWELL tablets under manufacturers specified leach conditions. The resultant leach liquor is analysed for gold to provide cyanide soluble gold content. The solids are pulverised and assayed by fire assay to provide gold content of the leach tails. Au Total (Calc) Total gold content of the sample is calculated as the sum of the cyanide soluble gold and the gold content retained in the leach tail
Quality of assay data and laboratory tests	 Quality control procedures for the analyses include the insertion of standards, controls and blanks.
Verification of sampling and assaying	No independent verification of soil sampling and assaying has been carried out.
Location of data points	 A handheld GPS with an accuracy of +/-4m was used to locate sample locations.
	Grid systems used are geodetic datum: GDA 94, Projection: MGA, Zone 50.
Data spacing and distribution	 Rock-chip sampling was reconnaissance in nature with no fixed sample spacing or density.
Orientation of data in relation to geological structure	The sampling was of a reconnaissance nature in an area with limited bedrock outcrop.
Sample security	 All samples were transported directly to the Venus Perth office by staff or contractors before the samples were submitted to the Perth laboratory.
Audits or reviews	 No audits or reviews have been carried out to date on sampling techniques and data.



Section 2 Reporting of Exploration Results

Criteria	Commentary		
Mineral tenement and land tenure status	 E57/984 is held jointly by Venus Metals Corporation Ltd (90%) and an independent prospector (10%). To the best of Venus' knowledge, there are no known impediments to operate on the above listed EL. 		
Exploration done by other parties	The area was explored by several exploration companies since 1981, including Western Mining Corporation Limited, Salamander Resources NL, Gold Mines of Australia Limited, Herald Resources Limited, Troy Resources NL, and Southern Cross Goldfields Limited.		
	 Historical mining of the Bellchambers – Range View gold mines was during the early 1900's for a reported total of 3790 ounces of gold at average grade of 21 gm/t Au. 		
Geology	• Tenement E57/984 is situated along the western margin of the Archaean Sandstone Greenstone Belt and falls within the Atley (2741) GSWA 100K geological map sheet (Chen, 2003). The greenstone stratigraphy strikes north-northeast to northeast and consists of meta-basalt (Abv), meta-gabbro (Aog), metamorphosed ultramafic rocks including tremolite-chlorite schist (Aur), shales (As), banded-iron-formations (Aci), and banded cherts (Acc). A strongly foliated to amphibolitic metabasalt unit (Abf) is present along the western boundary of the greenstones with foliated granitic rocks (Agn,Agf,Agmf) outlining the Youanmi Fault Zone.		
Drill hole Information	Not applicable - no drilling reported.		
Data aggregation methods	No data aggregation methods used.		
Relationship between mineralization widths and intercept lengths	Not applicable - no drilling reported.		
Diagrams	See figures attached to this release.		
Balanced reporting	 Location of all samples and assays of all rock-chip samples are shown in attached figures and table. 		
Other substantive exploration data	 See previous VMC ASX releases: 18 June 2015, 19 June 2019, 26 March 2021, 4 April 2023 		
Further work	Follow-up field geological studies and geochemical surveys. Exploration drilling as required and resource drilling.		