Investment Update *March 2025*



W | A | M Research

ASX: WAX

The most compelling undervalued growth opportunities in the Australian market.







Net Tangible Assets (NTA) per share before tax

March 2025

109.74c

February 2025

115.76c

The March NTA figure is **before** the interim dividend of 5.0 cents per share, partially franked at 60%, payable on 30 April 2025. The shares will trade ex-dividend on 15 April 2025.

The net current and deferred tax asset/(liability) position of the Company for March 2025 is 0.83 cents per share. This includes 5.43 cents per share of income tax losses available to the Company in future periods.

Dividend highlights

10.0c

Annualised interim dividend, 60% franked (per share)

154.0c

Dividends paid since inception (per share)

217.4c

Dividends paid since inception, when including the value of franking credits (per share)

8.2%

Annualised interim dividend yield*

10.3%

Grossed-up dividend yield*

53.6c

Profits reserve (per share)

Assets

\$231.6m

Investment portfolio performance[^]

(pa since change in investment strategy July 2010)

15.2%

S&P/ASX All Ordinaries Accumulation Index: 8.7%

Month-end share price

(at 31 March 2025)

\$1.225

Based on the 31 March 2025 share price and the annualised FY25 interim dividend of 10.0 cents per share, partially franked at 60%. Grossed-up dividend yield includes the value of franking credits and is based on a tax rate of 30%.

Investment portfolio performance is before expenses, fees and taxes to compare to the relevant index which is also before expenses, fees and taxes.





Read Livewire: Stocks the WAM team are buying and risks to watch

Read our mention in the AFR on 'The Reject Shop' takeover

The WAM Research (ASX: WAX) investment portfolio decreased during the month. Discount variety store chain The Reject Shop (ASX: TRS) was a contributor to the investment portfolio performance, while department store operator Myer Holdings (ASX: MYR) was a detractor.



The Reject Shop is a retail store offering affordable household essentials, as well as merchandise and seasonal products. During the month, the company announced a binding scheme implementation agreement where Canadian value retailer Dollarama will acquire The Reject Shop for \$6.68 per share, a 112% premium to the company's closing share price on 26 March 2025 of \$3.15 per share. The deal was unanimously recommended by the board and we have subsequently sold our stake in the company.



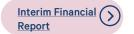
Myer Holdings operates 56 department stores across Australia, along with a growing online business. In March, Myer Holdings announced its HY2025 results, noting a drop in earnings due to challenging trading conditions and operational setbacks at its newly opened distribution center. While the company's share price subsequently dropped for the month, we remain optimistic about Myer Holdings' future, supported by the opportunity in successfully acquiring and integrating Premier Investments' (ASX: PMV) Apparel Brands. We look forward to hearing more from the management team at their upcoming investor strategy day in May.

Dividends since inception

The Board declared an interim dividend of 5.0 cents per share, partially franked at 60%, payable on 30 April 2025. The Company's ability to continue paying franked dividends at the current level is dependent on generating additional profits reserves, through positive investment portfolio performance in FY2025, and franking credits. The ability to generate additional franking credits is reliant on the receipt of franked dividends from investee companies and the payment of tax on realised profits.





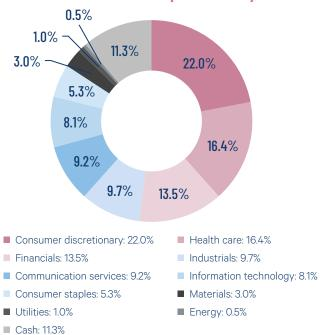


Top 20 holdings (in alphabetical order)

Code	Company Name
ACL	Australian Clinical Labs
BGA	Bega Cheese
BVS	Bravura Solutions
CKF	Collins Foods
EVT	EVT
GDG	Generation Development Group
GEM	G8 Education
GTK	Gentrack Group
IDX	Integral Diagnostics
JDO	Judo Capital Holdings

Code	Company Name
MGH	Maas Group Holdings
MYR	Myer Holdings
PGC	Paragon Care
REG	Regis Healthcare
RIC	Ridley Corporation
SIG	Sigma Healthcare
SSM	Service Stream
SUM NZ	Summerset Group Holdings
TNE	Technology One
TUA	Tuas
REG RIC SIG SSM SUM NZ TNE	Regis Healthcare Ridley Corporation Sigma Healthcare Service Stream Summerset Group Holdings Technology One

Diversified investment portfolio by sector



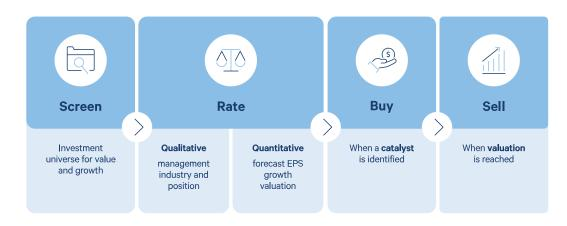
Portfolio composition by market capitalisation

As at 31 March 2025	WAM Research	S&P/ ASX All Ordinaries Index	S&P/ ASX Small Ordinaries Index
ASX Top 20	0.0%	55.0%	0.0%
ASX 21-50	2.5%	17.3%	0.0%
ASX 51-100	3.0%	12.5%	0.0%
ASX 101-300	66.2%	12.2%	100.0%
Ex ASX 300	17.0%	3.0%	0.0%

^The investment portfolio held 11.3% in cash.

Our proven investment process

Research Driven Process



About the Investment Manager



Wilson Asset Management has a track record of making a difference for shareholders and the community for 27 years.

As the investment manager for eight leading listed investment companies (LICs) and two unlisted funds, Wilson Asset Management has a diversified offering of Australian and global listed equities and alternative assets.

Wilson Asset Management created and is the lead supporter of the first LICs to deliver both investment and social returns: Future Generation Australia (ASX: FGX) and Future Generation Global (ASX: FGG), as well as Future Generation Women.

>\$5.9 billion	in funds under management	
130,000	retail and wholesale investors	
>250 years	combined investment experience	
11	investment products	

Listed Investment Companies

W A M Capital

W | A | M Leaders

W A M Global

W A M Microcap

W | A | M Alternative Assets

W | **A** | **M** Strategic Value

W A M Research

W A M Active

Key contacts

Geoff Wilson AO Chairman & Chief Investment Officer X (Twitter)

@GeoffWilsonWAM (02) 9247 6755

Kate Thorley Chief Executive Officer (02) 9247 6755

Jesse Hamilton Chief Financial Officer

0401 944 807

Camilla Jones Corporate Affairs Manager 0407 407 062

For more information visit: wilsonassetmanagement.com.au









Stav informed

Please subscribe to our newsletter and follow us on our social channels X, LinkedIn and Facebook for real-time insights and market updates from our investment experts. along with the latest news, results and events.

Zenith Disclaimer: The Zenith Investment Partners (ABN 27 103 132 672, AFS Licence 226872) ("Zenith") rating (ASX: WAX assigned June 2024) referred to in this piece is limited to "General Advice" (s766B Corporations Act 2001) for Wholesale clients only. This advice has been prepared without taking into account the objectives, financial situation or needs of any individual, including target markets of financial products, where applicable, and is subject to change at any time without prior notice. It is not a specific recommendation to purchase, sell or hold the relevant product(s). Investors should seek independent financial advice before making an investment decision and should consider the appropriateness of this advice in light of their own objectives, financial situation and needs. Investors should obtain a copy of and consider the PDS or offer document before making any decision and refer to the full Zenith Product Assessment available on the Zenith website. Past performance is not an indication of future performance. Zenith usually charges the product issuer, fund manager or related party to conduct Product Assessments. Full details regarding Zenith's methodology, ratings definitions and regulatory compliance are available on our Product Assessments and at Fund Research Regulatory Guidelines

Independent Investment Research (IIR) Disclaimer: The rating ascribed by IIR is provided under the Annual LIC Research Participation Scheme whereby the LIC Manager provides information and IIR rating is monitored on a monthly basis to ensure its currency. The manager is a participant and as such this rating is current. Please note an ascribed rating does not constitute advice in any form. We recommend to any reader that no investment decisions are made on this fund without seeking advice from your Wealth Manager